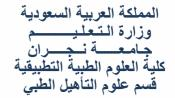


المرفقات:





برنامج العلاج الطبيعي

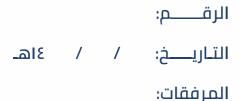
Primary Key Performance Indicators

Physiotherapy Program

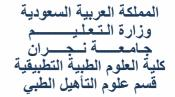
تعليمنا يُحقق الرؤية

الموقع الإلكتروني: www. nu.edu.sa

الفاكس: ١٧ – ١٧ – ١٧ يتويتر: Najran_Univers







برنامج العلاج الطبيعي

- Introduction

Performance indicators are measurable data and statistical information that compared to determine progress towards the goal.

Importance of performance indicators (KPIs) for academic programs:

- 1. Monitor performance for comparison with better levels.
- 2. Ensure transparency and accountability of public funds.
- 3. Monitoring the quality of performance of higher education programs
- 4. Stimulate competition between educational programs.
- 5. Facilitate program evaluation processes.
- 6. Important in planning work and improving program quality.
- 7. Benefit sharing and good practices between programs.
- 8. Setting priorities and rationalizing spending

Sources of data and information

Measuring tool	Source of the data	Methods		
		Direct	Indirect	
Statistics in achievement reports	Reports received from the General Secretariat to implement and follow up the strategic plan of the university / college	\checkmark		
NCAAA Student Experience Scale	Final years students Surveys		\checkmark	
Measurement of the courses quality teaching performance	Student Surveys		\checkmark	
Measurement tests	Vice Rectorate			
Statistics alumni office Deanship of Graduate Studies	Alumni Office and Deanship of Graduate Studies	\checkmark		
Program stats	College and Program Management.			
Program stats	Alumni Office			
Scale supported	Surveys			
Counting	Program, Deanship of Admission and Registration, Deanship of Faculty and Staff Affairs			
Inventory	Certified Inventory Form			

تعليمنا يُحقق الرؤية

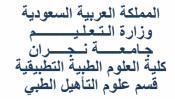
الموقع الإلكتروني: www. nu.edu.sa

تويتر: Najran_Univers

الفاكس: ٥٤١٧٦٦٤ – ١٧٠







برنامج العلاج الطبيعي

- Benchmarking

Benchmarking is a tool for self-improvement of programs and allows them to compare themselves with others to identify strengths and weaknesses and learn how to improve.

Importance of Bench marking

- 1. Benefit from other outstanding programs.
- 2. Contribute to determining the size of the optimization required.
- 3. Reduces subjectivity in making quality decisions.
- 4. Contribute to make the tutorial a continuous learning program.
- 5. Lead to employment of data and information.

Internal benchmark selection criteria:

- 1. Similarity in the educational system.
- 2. Similarity in mission and goals.
- 3. Ability to provide data, internal bench marker, program procedures for data acquisition.

Comparative selection procedures:

- 1. Identify the activity to be improved.
- 2. Form a team.
- 3. Analysis of current activity.
- 4. Choose a partner to compare.
- 5. Agreement.
- 6. Learn about the performance gap.
- 7. Discover learning and development opportunities.
- 8. Prepare and implement an action plan.
- 9. Monitor progress.

External benchmarking:

External benchmarking is the comparison of the operations and functions of an academic program with the operations and functions of another external academic program that performs the same or close activities.

تعليمنا يُحقق الرؤية

الموقع الإلكتروني: www. nu.edu.sa

تویتر: Najran_Univers

الفاكس: ١٧ – ١٧ - ١٧



المرفقات:



المملكة العربية السعودي العله م الطبية التط كلية قسم علوم التأهيل الطبى

برنامج العلاج الطبيعي

Externa benchmark selection criteria:

- 1. Similarity in the educational system.
- 2. Similarity in mission and goals.
- 3. Ability to provide data, internal bench marker, program procedures for data acquisition.

Comparative selection procedures:

- 1. Identify the activity to be improved.
- 2. Form a team.
- 3. Analysis of current activity.
- 4. Choose a partner to compare.
- 5. Agreement.
- 6. Learn about the performance gap.
- 7. Discover learning and development opportunities.
- 8. Prepare and implement an action plan.
- 9. Monitor progress.

تعليمنا يُحقق الرؤية

الموقع الإلكتروني: www. nu.edu.sa

تويتر: Najran_Univers

الفاكس: ١٧ – ١٧ -



المرفقات:



المملكة العربية السعودية وزارة التعلي جامعة نجران كلية العلوم الطبية التطبيقية قسم علوم التأهيل الطبي

برنامج العلاج الطبيعي

rima	ry Key Pe	erformance Indicators	(NCAA	A):	
No	KPIs Code	KPIs	Target	Measurement Methods	Measurement Time
1.	KPI-P-01	Students' Evaluation of quality of learning experience in the program	80%	Average of the overall rating of final year students of the quality of learning experience in the program, satisfaction with the various services offered by the program on a five-point scale in an annual survey.	Annually
2.	KPI-P-02	Students' evaluation of the quality of the courses	80%	Average of students' overall rating for the quality of courses on a five-point scale in an annual survey.	Annually
3.	KPI-P-03	Completion rate	50%	The proportion of undergraduate students who completed the program in minimum time in each cohort.	Annually
4.	KPI-P-04	First-year students retention rate	80%	Percentage of first- year undergraduate students who continue at the program the next year to the total number of first-year students in the same year.	Annually
5.	KPI-P- 05	Students' performance in and/or national examination	80%	Percentage of students or graduates who were successful in the professional and/or national examinations, or their score average and median (if any)	Annually

الموقع الإلكتروني: www. nu.edu.sa

الفاكس: ١٧ – ١٧ – ١٧ متويتر: Najran_Univers

المرفقات:



المملكة العربية السعودية وزارة التعلي جامعة نتجران كلية العلوم الطبية التطبيقية قسم علوم التأهيل الطبي

برنامج العلاج الطبيعي

6.	KPI-P-06	Graduates' employability and enrolment in postgraduate programs			Percentage of graduates from the program who within a year of graduation were: a. employed within 12 months, b. enrolled in postgraduate programs during the first year of their graduation to the total number of graduates in the same year.	Annually
7.	KPI-P-07	Employers' evaluation of the program graduate's proficiency	8()%	Average of the overall rating of employers for the proficiency of the program graduates on a five-point scale in an annual survey.	Annually
8.	KPI-P-08	Ratio of students to teaching staff	1:	:15	Ratio of the total number of students to the total number of full-time and full-time equivalent teaching staff in the program	Annually
9.	KPI-P-09	Percentage of publications of faculty members	50	9%	Percentage of full- time faculty members who published at least one research paper during the year to total faculty members in the program.	Annually
10.	KPI-P-10	Rate of published. research per faculty member الرؤية		2: بنا يُد	The average number of refereed and/or published research per each faculty member during the year (total number of	Annually

الموقع الإلكتروني: www. nu.edu.sa

الفاكس: ١٧ – ١٧ - ١٧ تويتر: Najran_Univers

/ عاهـ	/	יוממוחוו		ہ پ قية پ جام	المملكة العربية السعود، وزارة التعليم جامعة نجران كلية العلوم الطبية التطبي قسم علوم التأهيل الطب برنامج العلاج الطبيعي
				published research to the total number of full-time or equivalent faculty members during the year).	
11. K	PI-P-11	Citations rate in refereed journals p faculty member	er 1:1	The average number of citations in refereed journals from published research per faculty member in the program (total number of citations in refereed journals from published research for full-time or equivalent faculty members to the total research published).	n Annually
1.7	PI- HTH-1	Satisfaction of beneficiaries with the learning resources		Surveys of students and faculty to learning resources	Annually
13	PI- HTH-2	Interns' satisfaction field experience	for 80%	Surveys of internship students to field experience	Annually
14	PI- HTH-3	Percentage of facul members participati in community servi	ion 70%	Statistical analysis of faculty data base	Annually

الفاكس: IV – ٥٤١٧٦٢ - Najran_Univers الموقع الإلكتروني: www. nu.edu.sa